International Journal of Research Studies in Agricultural Sciences (IJRSAS)

Volume 8, Issue 1, 2022, PP 19-27 ISSN No. (Online) 2454–6224

DOI: http://dx.doi.org/10.20431/2454-6224.0801003

www.arcjournals.org



Indigenous Enset (*Ensete Ventricosum*) Fermentation and Start er Culture Preparation Methods in Major Enset Growing Areas of Southern Ethiopia.

Tefera Tadesse^{1*} Tariku Abena²

12National Agricultural Biotechnology Research Center, Microbial Biotechnology research Program

Holleta, Ethiopia

*Corresponding Authors: Tefera Tadesse, 12National Agricultural Biotechnology Research Center, Microbial Biotechnology research Program

Abstract: In the south west of Ethiopia, enset plant has a major role to play in food security and the ability to drought resistant and multi purpose in their life. One of the products produced from enset fermentation was kocho. Kocho, an acidic starchy food, is prepared by fermenting a mixture of the scraping of the trunk and pulverized stem and corm of ensete (Ensette ventricosum). Its preparation methods vary through ethnic groups, geographical locations and languages. Altough kocho fermentation procedures differs in different communities, the following feature mature plant selection criteria, the pseudostem and corm of enset plant decorticating scarping, pulverizing and bulla preparation from kocho were commonly shared in both communities of Gammo, Gurage and Kaffa shaka and Gediyo zone where enset was commonly cultivated. Kocho fermentation processes in Gediyo, Kaffa shaka and Gurage zones use traditional starter culture prepared and applied in different ways where as in Gammo zone no starter culture used during fermentation of kocho except that they use some aromatic plants to improve the organoleptic properties of the fermented productes. Furthermore, this review address types of starter culture preparation and processing methods in different enset growing areas.

Keywords: Enset; fermentation; Traditional Starter culture Southern Ethiopia

1. Introduction

Enset (*Ensete ventricosum*, Musaceae) is an African crop that currently provides the staple food for ap prox 20 million Ethiopians and ever been domesticated in the southern Ethiopian highlands where sm allholder farmers cultivate hundreds of landraces across diverse climatic and agro-ecological systems as it was reported by (Yemataw *et al.*, 20014). In similar way (Borrell *et al.*, 2019) on his finding sugg ested that enset serves as a staple food for about 20% of the Ethiopian population, mainly in the south and south-west of the country.

Enset (*Ensete ventricosum* (Welw.) Cheesman) is the major starch staple of the southern where its unique potential attributes enhance the food security. Anthropologists, archaeologists, historians, and othe r scholars argue that domestication of enset in Ethiopia occurred as early as 10000 years ago (Brandt *et al.*, 1997). Similarly, (Vavilov, and Rodin, 1997) also reported that indigenous enset farming system that can support the densely populated highlands and the oldest cultivated plant in the regions of the so uth and south western parts of the country. Its diverse agro-ecological and climatic conditions of south ern highlands suitable for production of enset inclding other root and tuber crops which play vital roles in food security and source of income generation (Giorgis *et al* 2001).

Enset has historically been described as a 'tree against hunger' due to its important attributes played by the plant mainly as a back bone in supporting the food security of communities that cultivate it. The se contributions evidenced during the devastating famines which were occurred in different parts of the country but the influence on enset growing communities was minimized due to enset cultivation as it was reported (Dessalegn.,1995:

Brandt et al., 1997). Similar findings was reported by (Garedew., et al., 2017, Zerfu., et al., 2018)) that

enset farming systems contribute a lot for prolonged sustainability of food production through several mechanism such as its potential to tolerate drought & flooding, withstand heavy rain, stored for prolon ged time during famine and endure frost damage.

According to (Sahle *et al.*,2018) the other important characteristics which make enset as a food securit y crop is that it can be harvested at any time during the year, harvested at any growth stageand fermen ted products can be stored for long periods without losing a significant amount of its nutrients and org anoleptic properties. As it was stated by (Country STAT Ethiopia .,2016) enset is a crop that tolerates harsh environmental conditions including prolonged drought periods, flooding, and various types of di seases and become a priority crop in Ethiopia, where it makes a major contributen to the food security of the country. Enset domestication also plays a significant effect most commonly among Sidama, Ge dyo, Gurage, Wolayita, Gammo, and Kembata as it was reported by (Atnafu *et al.*,2008) Its persistenc e to recurrent droughts and high yield potential per unit area of land assures its vital role in ensuring f ood security. Overall combination of the above factores and its versatile characteristic makes the plant as' The Tree against Hunger' and gives enset an important role during times of famine which forms the basis of many households' food security [Bekele & Reddy., 2015: Funte, *et al.*, 2009)

Kocho is one of traditionally fermented foods consumed in southwestern part of Ethiopia. It is obtaine d from Enset (Tiruha *et al.*, 2014)]. The plant has different parts such as pseudostem, pulverized corm and stalk of inflorescence. The edible part of the plant is swollen pseudostem and corm which process ed and fermented in different traditional mechanisms designed by knowledge of local people. Kocho is the main food product obtained by fermenting the mixture of the scraped pulp of the pseudo stem, pulverized corm and stalk of inflorescence under soil pit, above the ground using the leaves and Erosa (bamboo basket) into a starch rich food product, *kocho* (Admasu and Struik.,2001).

The variation in kocho fermentation processes in Enset growing areas led to differences in quality, fer mentation time, traditional starter culture they use and types of spices for organoleptic properties. The main objective of this review is to point out and give overview of different fermentation procedures practiced in some selected districts of Gammo, Kaffa-shaka, Gurage and Gediyo zones of southern Ethiopia.

2. MATERIALS AND METHODS

2.1 Study Area and Household Survey

A detailed survey and field observations were conducted in four districts of (Gediyo, Gurage, Kaffa sh aka and Gammo) in southern Ethiopia. The survey covered four districts based on their enset production, consumption and starter culture availability. People were asked whether they use starters. If they did, they were asked further questions, being the local name of the starter how they prepare, the main ingredients (spices they use during starter preparation, steps in the production, time of ferme ntation before they use as starter, the amount required to different size of enset during a single ferment ation. In addition to the data collected from local communities in the form of interview and personal observation, some research findings also used for this review.

2.2 Processing of Enset (Enseteventricosum) fermentation in different parts of Southern Ethiopia

Enset is processed mainly for consumption in enset growing areas and commonly harvested in different seasons in accordance with scarcity of food but most commonly from November to March, and its processing entirely handled by women's. Findings from (Fekadu *et al.*, 2016) indicated that methods used in enset processing are more or less similar especially in the two steps (scraping of pseudostem and fermenting in a pit particularly in Gammo, Kaffa shaka, Wolyita and Gurage) where as some studies also indicated that in Gediyo and Amaro fermentation is not in the pit but on the surface, covered with enset leaves under cold area.

Kocho preparation and foods derived from the enset requires several complicated procedures in both s outhern parts of Ethiopia where kocho products were commonly consumed. Its preparation requires v arious steps starting from its plantating to getting purified products which includes new shoots transpl antation, cultivation, manuring selection of the mature plant to harvest, site selection at farm yard for f ermentation, digging of the fermentation pits and material preparations commonly initiated by head of household male (Olmstead, 1974). In similar way harvesting time, plant selection for harvest and har

vesting season are also controlled by the head of household, thus production consists of a series of con secutive tasks, where some are more gender-specific (Negash ,2001:Pankhurst.,1996). In general wom en are more involved leaf sheath transplanting rhizome processing, *kocho* storage and marketing wher eas men's are more involved in propagation, transplanting, digging the pits (for fermentation of the harvested enset).

Enset fermentation processes for its products begins from harvesting the mature plant, cutting, digging , lining a pit for fermenting the pulverized corm or root, scrapping (decorticating) the outer sheaths of the stem to remove unnecessary parts from the edible. As of harvesting cutting pseudostem into small size pieces which remove much of the fiber (decortcoied) by chopping and grating the sub sectioned p seudostem on a special wide wooden board and finally collecting the pulpy white juice below at the b ase of inclined wooden board (Fig.2) and fermenting for duration of (1-6) months depending on differ ent climatic and traditional practices.

The three products during its fermentation are *Kocho*, *bulla* and *amicho* in order of their significance.I n some cases the corm (the underground stem) can be cooked and consumed since it is highly rich in c arbohydrate and above all its food products have a potential nutritional and health benefit (Forsido *et al.*,2013). Enset productes are traditionally incorporated into cultural events such as births, deaths, we ddings newyear celebrations, local representative designations and other cultural practice

2.2.1. Kocho fermentation processes in Gammo zone.

IN Gammo zone of two districts, Dorzze and Ditta most commonly cultivated enset verities are Gena Maze and Ketishe which was chosen by the local community. Farmers use vernacular names for ident ification of enset, however the names vary considerably based on region, language and ethnic groups (Yemataw *et al.*, 2014)]. Out of the selected verities Gena with highest preference due to its quality of *kocho* and bulla. Kocho fermentation begins with the scrapping the leaf sheaths of the pseudostem with bamboo scrapers and pulverized the corms of the plants with bamboo scrapers by knowledgeable women.

During *Kocho* preparation, the men dig a hole about 3 meters deep and 2 meters in diameter whose siz e was determined by the amount and number of enset plants for kocho fermentation and its bottom spa ce filled with stones for drainage. Besides pit preparation, a bamboo cylindrical grating material calle d *Mailliya* (local language) approximaly 2 meters long and 1.5 meters in diameter used to grate the sh eath lined with inclined wooden board. The squeezed mass of the pseudostem and the mass of grated corm were carefully mixed. The pits were prepared using compacted enset leaves, and large stones ac cording to traditional practices, to maintain anaerobic conditions through underground pits (Karssa an d Papini, 2018). No starter or back slopping was applied to aid the fermentations in Gammo zone, as it was used in other localities in order to facilitate its fermentation processes; however some spices used for its organoleptic properties.

At the end of the above procedures, some heavy stones are placed over it to force the water out from t he pit through stones lined at the base or above the ground through bamboos as the fermentation proce eds. Every seven days, for approximately 1month, the women uncover and mix it by rotating the top t o the bottom as it becomes gradually floury. An oval cake is formed, dried in the sun, and aged anothe r 20 days covered in similar way before being ready to eat.

In some cases the products ready to ferment was be covered with the leaf sheath and erossa of the ens et plant tightly. Once it was wrapped with the leaves and sheath of enset, heavy weight loaded over it on farm yard in cool environment and left for fermentation (Fig.1). To obtain bulla, the pulverized pulp squeezed using plastic bags or goth clothes with small size of pores. The mass of the scraped pseudostem and corm was put in to the plastic bags or cloth and squeezed finally obtain bulla (Andet a *et al.*, 2018). (Fig. 2).

2.2.2 Fermentation procedures in Kaffa-Shaka zone of three selected districts.

The most commonly cultivated enset variety in kaffa Shaka zone of Chana Tello and Gimbo districts were Novo, Ommo, and Biggo according to their preferences based on product quality and quantity.O ut of the three selected varieties the two varieties, Novo and Biggo were selected and processed into k ocho in accordance to the traditional processing approach of kocho preparation similar to Gammo zon

e. Harvesting, removing leaves and older leaf sheaths from the designated plants for *kocho* preparatio n. The inner leaf sheaths were separated from the pseudostem down to the real stem, which was part b etween corm and pseudostem. Then, the underground corm was separated from the real stem.

Fig1. Diagrammatic representation of traditional enset fermentation process in Gammo Zone

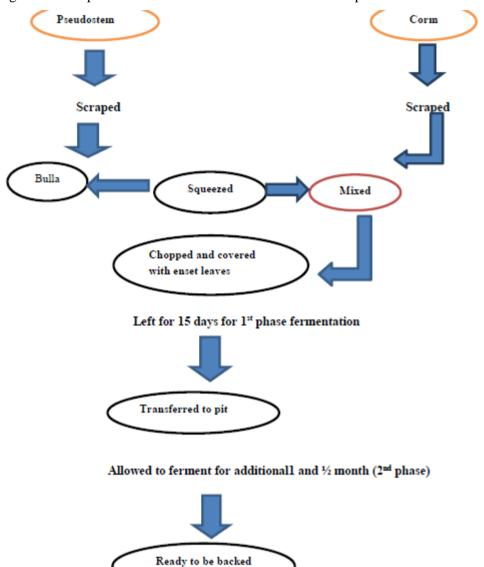


Fig2. Shows preparation of enset for kocho fermentation in farm yard



The leaf sheath was once peeled and reduced into portions of about half meter size and cut up lengthw ise, in order to shorten the leaf sheath to a manageable size. Then, the pseudostem was decorticated by using a domestically made bamboo scraper, whilst the leaf sheath is held on an incline in opposition to a wood plank. The area used for beginning of kocho fermentation was first cleaned and covered with Enset *ventricosum* (*Musaceae* family) leaves. Then, the corm was grated to small size one by one by flatten wooden board or animals shoulder bone (scapula) after uprooting and making it clean from its surface with a domestically made knife.

After the completion of decorticating and grating, the leaf sheath pulp was unfold on clean enset *ventr icosum* (*Musaceae* family) leaves overlaying the ground, after which the grated corm was mixed with the decorticated pulp. Once the decorticated pulp and grated corm was collected on unfold on clean E nset *ventricosum* (*Musaceae* family) leaves overlaying the ground, it was covered with the enset leaves

At 4th day of beginning fermentation traditionally prepared starter culture prepared from the previous I eftover chopped part of leaves, corm and pulps fermented for 15-20 days under the hole from which e nset was uprooted. The amount of starter culture applied during fermentation varies among the three d istricts; however, most commonly 22-25L of liquids (from fermenting mash) was used for one fermen tation session (according to the local community procedures). Besides application of starter culture, ap plication of some spices from plant byproducts for their organoleptic properties and mixed well. Finally the mixed products covered with the leaves and sheaths with great attention to avoid the entrance of air and its likely spoilage Aleft for 4weeks (1 month) on farm and *kocho* was obtained (Fig 3).




Fig 3 (**A**) Decorticating leaf sheaths against inclined wooden board, (**B**) The mixture of white choppe d sheath and grated corm. (**C**)The mixture of grated and pulverized corm and pseudostem, (**D**) The product ready for fermentation.

2.2.3 Enset fermentation procedures in Gurage Zone.

In three districts (Gummer, Cheaha and Isha) around Wolkite where commonly enset plants was used as staple foodThe following enset cultivars used for food production and medicinal activities includes *bedadit, astare, lemat, nar* and *ye'shera*. These enset varieties identified based on the color, size, struc ture of leaves, pseudostems, and other parts of a plant. In addition to the above mentioned features: gr owth conditions, resistance to different diseases and drought and their maturity time considered as sel ection criteria. (Yemataw *et a.,l* 2016) also reported that there were numbers of varieties in Wolkite b ut their selection criteria was based on their resistance to biotic and abiotic factors.

The appropriate time for harvesting enset for kocho fermentation was most commonly from July to Se ptember and December to January. Preference of July to September harvesting time was to replace or transplant the newly growing enset plant on mature plant used for fermentation and to get quality prod ucts during dry season (December to January). Studies conducted by (Hunduma, and Ashenafi, 2011: Zerihun and Brihanu, 2015) also supported that high quality and yield of kocho obtained during dry se ason than rainy season.

A B





Fig 4. (A) Squeezing processed parts and Liquid bulla in plastic basin (B) Dehydrated and dried bulla.

Enset processing in Gurage zone was entirely women's task like in Gammo and Kafficho, and the common procedures like scraping of pseudostem and fermenting in a pit or above the ground using bam boo tree baskets are similar to other communities where starch deposits in these parts are then extracted through fermentation to obtain *kocho* as it was reported by (Fekadu., 2018).

According to (Brihanu and Gizaw, 2018) bulla preparation in three communities basically similar. It was obtained from the processed parts squeezed through fine cloth and perforated plastic bags and the resulting liquid is collected in plastic basin (Fig .4), then rest for certain period decanted the liquid fin ally dehydrated to form Bulla.

3. INDIGENOUS STARTER CULTURE PREPARATION FOR KOCHO FERMENTATION IN DIFFERENT PARTS OF SOUTHERN ETHIOPIA.

3.1 Traditional Starter culture Development in Kaffa-Shaka Zone

Indigenous starter culture preparation for *kocho* fermentation was carried out by the woman in advance the starter or fermentation infusion called *Gamicho*. It was prepared from previously left over rhizo me and leaves chopped and stored under the hole from which the plant was taken out (fig.5). During it s preparation different spices was added to the starter culture with highly prized secrets to have varying tastes that is characteristic to the family. The starter is wrapped in enset leaves, stirred and warmed in the sun every 5 days, and allowed to ferment 15-20 days depending upon the air temperature.






Fig.5 (A) Preparation of starter in the hole from which corm was taken up (B) Prepared starter starter culture.

3.2 Traditional Starter culture Development in Gediyo Zone

In case of Gediyo community, the corms of mature enset plants were the main raw material for starter culture preparations. Those parts not expected to be included in fermentation carefully removed from t

he corm with knife and make it ready for fermentation. The corms were wrapped with fresh enset leav es on farmyard and left at ambient temperature for about 5-8 days. At the end of 8th days it was exposi ng to sun for 5-10 hours and again wrapped with fresh enset leaves and allowed 3-5 days fermentation . After comprehensive fermentation of starter culture and ready to use, it was silenced, evenly distributed and carefully mixed with fresh chopped pulpy sheath and corm pseudostem and left for fermentati on. The survey results from the zones Gediyo showed that in some localities, the corm of the mature enset plant used for preparation of the starters called Gamama which is sliced into four to six parts base d on the amount to be fermented (Brihanu and Gizaw, 2015). Then the slices are rubbed 210 with decayed pseudostem.

3.3 Traditional Starter culture Development in Gammo and Gurage Zone

The information obtained from interview and personal observations revealed that farmers in Gammo zones use no traditional starter culture except some spices to improve the odor of kocho (fermented product of enset during fermentation. For all districts within the selected study areas, the preparation process of the starter are generally the same. However, the preparation and application of the starters differ between zones. The traditional starter is commonly prepared by pulverizing the central parts of the corm, followed by adding different ingredients to the corm like the decayed pseudostem sheath of the previously used enset plant, the fresh chopped pith of the pseudostem, some spices plant extracts (aromatic plants), chopped mature ripen fruits of banana, onion and moringa leafe powder are the major ingredients added and left for 15 to 17 days to ferment as it was stated (Dibaba, *et al.*, 2018).

Liquid starter culture was used in Gurage zone, rather than using solid starter culture. Traditional starter culture is, an aliquot squeezed from of fermented enset applied to aid a new enset fermentation which was similar to traditional injera fermentation by using 'backslopping'. In some areas of Gurage zone, people use the traditional starter prepared similarly as the Gediyo zone but it was prepared from the inner portion of the corm which was mixed with the decorticated pulp and left to ferment for weeks which is contrary to the starter development in other zones as it was forwarded by (Nurfeta, et a., l 2009).

The overall survey results indicate that traditional starter culture development in southern Ethiopia is typically prepared according to knowledge of local communities and still maintained through the knowledge transfer concerning process of making the starters.

4. CONCLUSION AND RECOMMENDATION

To improve food security, economic use of the available food is very important. Indigenous knowledge of enset fermentation processing plays a vital role contributing to maintain food security. Different enset varieties, maturation time, fermentation time, processes and method of indigenous starter culture preparation may account for differences in composition of products of kocho and bulla. There was no evidenced technological advancement in enset fermentation to improve its overall acceptability. There fore, if the indigenous knowledge supported with technological particularly on different fermentation procedures and mechanism of traditional starter culture preparation, it will help to maintain the quality of enset fermentation and quality of the products. Thus advancing the traditional knowledge on overall improvement of kocho fermentation might significantly contribute to its utility food security.

ACKNOWLEDGMENTS

This review article contains information gathered from numerous published resources and local comm unities who feed as with important informations, thus, we would like to acknowledge all authors of the references used in this review and local communities.

REFERENCES

[1].Admasu P. Struik (2001).Enset (*Ensete ventricosum* (Welw) Cheesman) kocho yield under different crop est ablishment methods as compared to yields of other carbohydrate rich food crops. Netherlands *J Agri Sci* 49: 81-94.

[2]. Andeta, A Vandeweyer, D., Woldesenbet, F., Eshetu, F., Hailemicael, A., Woldeyes, F., Crauwels, S., Lievens, B., Ceusters, J., & Vancampenhout, K. (2018) Fermentation of enset (Ensete ventricosum

-) in the Gamo highlands of Ethiopia: Physicochemical and microbial community dynamics. Food Microbiology, 73, 342–350.
- [3].Atnafu, B, Ermias, T., Endale, T., Mikiyas, Y., Mulgeta, D and Yohannes, T. (2008). Enset varietal evelopm ent. In: Root and tuber crops: the untapped resources. (Gebremedihin Woldegiyorgis, Endale Gebre and Berga Lemaga., eds). EIAR,Addis Ababa.
- [4]. Bekele, G & Reddy, R. (2015) "Ethnobotanical Study of Medicinal Plant Used to Treat Human Ailments by Guji Oromo Tribes in Abaya District, Borana, Oromia, Ethiopia. *Universal Journal of Plant Sciences*, 3(1), 1–8.
- [5]. Borrell J. S, M. K. Biswas, M. Goodwin (2019). "Enset in Ethiopia: a poorly characterized but resilient starch staple *Annals of Botany*, vol. 123, no. 5, pp. 747–766.
- [6]. Brandt, SA Spring A, Hiebsch C,(1997). The "Tree Against Hunger": enset based agricultural system in Et hiopia. Washington, DC: American Association for the Advancement of Science.
- [7]. Brihanu and B. Gizaw (2018) "Community indigenous knowledge on traditional fermented enset product preparation and utilization practice in Gedeo zone," Environmental Sciences, vol. 5, pp. 1–19, 201 microbiology, vol. 126, no. 3, pp. 842–853.
- [8]. Brihanu Z. T and B. Gizaw, (2015) "Community indigenous knowledge on traditional fermented enset product preparation and utilization practice in Gedeo zone," *Journal of Biodiversity and Environmental Sciences*, vol. 5, pp. 1–19,
- [9]. Country STAT Ethiopia (2016). Production quantity of major agricultural national commodities. Southern N ations, Nationalities, and Peoples' Region Way back Machine.
- [10].Dessalegn .R (1995).Resilience and vulnerability: enset agriculture in southern Ethiopia. *Journal of Ethiopian Studies* 28: 23–51.
- [11]. Dibaba, A.Tuffa, A., Gebremedhin, E., Nugus, G., & Gebresenbet, G. (2018). Microbiota and physicoche mical analysis on traditional kocho fermentation enhancer to reduce losses (gammaa) in the highlands of Ethiopia.
- [12].Fekadu, A D Vandeweyer, F. Teffera, K.Vancampenhout, F.Woldesenbet, and L.Van Campenhout, (2018). "Effect of fermentation System on the physicochemical and microbial community dynamics during enset (*Enset e ventricosum*) fermentation," Journal of Applied M Z.
- [13].Fekadu, A D. Vandeweyer, F. Teffera, K. Vancampenhout, F. Woldesenbet, and L. Van Campenhout.2018, "Effect of fermentation System on the physicochemical and microbial community dynamics during enset (*Enset e ventricosum*) fermentation," *Journal of Applied Microbiology*, vol. 126, no. 3, pp. 842–853..
- [14]. Forsido, S. F., Rupasinghe, H. P. V., & Astatkie, (2013) T Antioxidant capacity, total phenolics and nutritional content in selected Ethiopian staple food ingredients. *International Journal of Food Sciences and Nutrition*, 64, 915–920.
- [15].Funte S,Negesse, T., &Legesse, G (2009). Feed resources and their management systems in Ethiopian highl ands: The case of Umbulo Whaco watershed in Southern Ethiopia. *Tropical and Subtropical Agroecosystems*, 12(1), 47–56.
- [16].Garedew,B Ayiza, A., Haile, B., &Kasaye, H. (2017). Indigenous knowledge of Enset (*Enseteventricosum* (Welw.) Cheesman) cultivation and management practice by Shekicho people, southwest Ethiopia. *Journal of Pl ant Sciences*, 5(1), 6–18.

Genetic Resources Inst., Rome, Ital

Genetic Resources Inst., Rome, Ital

[17]. Giorgis, G

Gebre E, Bedane K, Kassa B (2001). Country Profile on Potato Production and Utilization: Ethiopia. Ethiopian I nstite of Agricultural Research, Holetta Agricultural Research Centre, National Potato Research.

- [18].Hunduma, T & Ashenafi, M .(2011).Traditional enset *Ensete ventricosum*) processing techniques in some p arts of West Shewa Zone, Ethiopia. *Journal of Agriculture and Development*, 2(1), 37–57.
- [19].Karssa T.and A. Papini, (2018). "Effect of clonal variation on quality of *Kocho*, traditional fermented food from enset (*Ensete ventricosum*), Musaceae," *International Journal of Food Science and Nutrition Engineering*, vol. 8, pp. 79–85.

- [20].Negash A. (2001). Diversity and Conservation of Enset (*Enseteventricosum*Welw. Cheesman) and Its Rela tion to Household Food and Livelihood Security in South western Ethiopia. Ph.D. thesis (Wageningen, The Net herlands: 15.Wageningen University and Research Centre), 247 pp.
- [21]. Nurfeta, A.Tolera, A., Eik, L. O., & Sundstøl, F. (2009). Feeding value of enset (Ensete ventricosum), Des modium intortum hay and untreated or urea and calcium oxide treated wheat straw for sheep. Ethiopian Journal of Applied Technology; 3: 13–24.
- [22].Olmstead J.(1974).The versatile ensete plant: its use in the Gamu highland. J.Ethiopian Stud, J. Ethiopian Stud, 12, 147–153.
- [23].Pankhurs A.(1997). Enset as seen in early Ethiopian literature: history and diffusion. In Ensetsed Sustainab le Agriculture in Ethiopia. Proceedings from the International Workshop on Enset
- [24].Sahle, M., Yeshitela, K., & Saito, O. (2018) .Mapping the supply and demand of Enset crop to improve foo d security in Southern Ethiopia. *Agronomy for Sustainable Development*, 38(1).
- [25].Tiruha,H. K., Kebede, A. A. and Edessa, N. G (2014).The microbiology of Kocho: An Traditionally Fermented Food from Enset.

Vavilov, N.I. 1997. Five continents. Intl. Plant

Vavilov, N.I. 1997. Five continents. Intl. Plant

- [26]. Vavilov, N. I. and Rodin, L.E. (1997). Five Continents. Rome: International Plant Genetic Resource Institute.
- [27].Yemataw , Z.Mohamed H, Diro M, Addis T, Blomme G (2014). Ethnic based diversity and distribution of enset (*Ensete ventricosum*) clones in southern Ethiopia. *Journal of Ecology and the Natural Environment* 6: 244 251.
- [28]. Yemataw Z , Tesfaye, K., Zeberga, A., Blomme, G.(2016) . Exploiting indigenous knowledge of subsistence farmers' for the management and conservation of Enset (Ensete ventricosum (Welw.) Cheesman) (musaceae family) diversity on-farm.
- [29].Yemataw Z., Mohamed H, Diro M, Addis T, Blomme G (2014) Ethnic based diversity and distribution of enset (*Ensete ventricosum*) clones in southern Ethiopia.
- [30].Zerfu, A., Gebre, S. L., Berecha, G.,& Getahun, K. (2018). Assessment of spatial distribution of enset plant diversity and enset bacteria wilt using geostatistical techniques in Yem special district, Southern Ethiopia. *Environmental Systems Research*, 7(1), 23.
- [31]. Zerihun and Brihanu (2015). Community Indigenous Knoweldge on Tradtional Fermented Enset. *J. Biodiv er. Ecolo.Sci.* 5, 214–232.

Citation: Tefera Tadesse and Tariku Abena (2022). "Indigenous Enset (Ensete Ventricosum) Fermentation and Starter Culture Preparation Methods in Major Enset Growing Areas of Southern Ethiopia." International Journal of Research Studies in Agricultural Sciences (IJRSAS), 8(1), pp. 19-27 DOI: http://dx.doi.org/10.20431/2454-6224.0801003

Copyright: © 2022 Authors. This is an open-access article distributed under the terms of the Creative Commons Attribution License, which permits unrestricted use, distribution, and reproduction in any medium, provided the original author and source are credited.